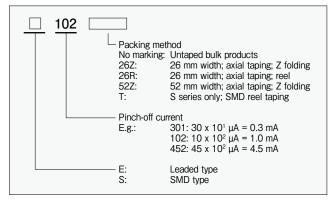
# 111

# Current regulating diode



Current regulating diodes (CRD hereunder) are diodes that maintain a constant current flow despite voltage fluctuations. CRDs supply constant current over a wide range of voltage from less than 1V to 100V. Constant current is supplied regardless of fluctuations in voltage applied, load resistance changes and ripple voltage. Creating a constant current circuit generally involves multiple components, but with SEMITEC CRDs only one part is required to accomplish the same function.

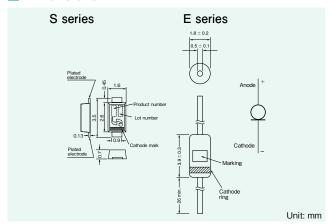
## Product number explanation



#### Applications

- Constant current source for LED brightness stabilization
- LED street lights, LED fluorescent lamps, LED light bulbs, LED downlights
- Constant voltage circuit for supplying constant current to Zener diodes
- Constant current source for proximity sensors and other sensors
- Battery charge / discharge circuits
- Electrolytic capacitor aging equipment

#### Dimensions



- Constant current test equipment for various semiconductor devices
- Telecommunications line interface
- Earth leakage circuit breakers
- Current source for piezoelectric actuators
- Stabilized power supply circuits

# Specifications

#### General

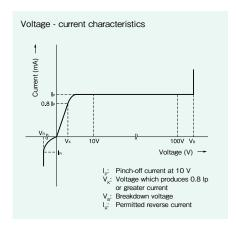
	E series	S series	
Rated power	300 mW	500 mW	
Rated voltage	100 V (E-101 to E-562)	100 V (S-101 to S-562)	
(pulse wave)	50 V (E-822 to E183)	50 V (S-822 to S-223)	
Allowable reverse current	50 mA		
Junction temperature	150 ℃		
Operating temperature range	- 30 to 150 ℃	- 40 to 150 ℃	

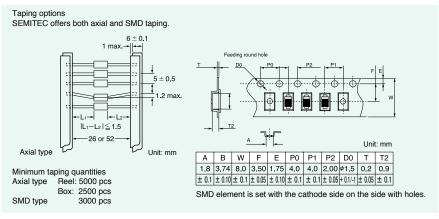
## Recommended maximum voltage

Product number	Voltage	Product number	Voltage
E-101 to E-562	100	S-101 to S-562	100
E-822			
E-103	30		
E-123		S-822T to S-223T	50
E-153	25		
E-183	25		

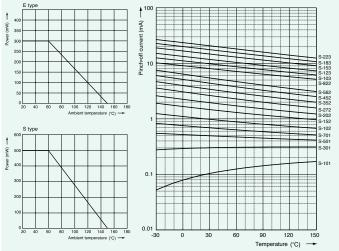
$ \begin{array}{c ccccccccccccccccccccccccccccccccccc$	
S-301T         E-301         0.30         0.20 - 0.4         0.8         + 0.40           S-501T         E-501         0.50         0.40 - 0.6         1.1         + 0.15           S-701T         E-701         0.70         0.60 - 0.9         1.4         0.00           S-102T         E-102         1.00         0.88 - 1.3         1.7         - 0.10           S-152T         E-152         1.50         1.28 - 1.7         2.0         1.1 max         - 0.13           S-202T         E-202         2.00         1.68 - 2.3         2.3         - 0.15           S-352T         E-352         3.50         3.00 - 4.1         3.2         0.8 lpmin.         - 0.22           S-452T         E-452         4.50         3.90 - 5.1         3.7         - 0.25         - 0.25           S-822T         E-822         8.20         6.56 - 9.8         3.1         - 0.25	oerature nt (% / °C) <sup>2</sup>
S-501T         E-501         0.50         0.40 - 0.6         1.1         + 0.15           S-701T         E-701         0.70         0.60 - 0.9         1.4         0.00           S-102T         E-102         1.00         0.88 - 1.3         1.7         - 0.10           S-152T         E-152         1.50         1.28 - 1.7         2.0         1.1 max         - 0.13           S-202T         E-202         2.00         1.68 - 2.3         2.3         - 0.15           S-272T         E-272         2.70         2.28 - 3.1         2.7         - 0.18           S-352T         E-352         3.50         3.00 - 4.1         3.2         0.8 lpmin.         - 0.20           S-562T         E-562         5.60         5.00 - 6.5         4.5         - 0.25           S-822T         E-822         8.20         6.56 - 9.8         3.1         - 0.25	to + 0.10
S-701T         E-701         0.70         0.60 - 0.9         1.4         0.00           S-102T         E-102         1.00         0.88 - 1.3         1.7           S-152T         E-152         1.50         1.28 - 1.7         2.0           S-202T         E-202         2.00         1.68 - 2.3         2.3           S-272T         E-272         2.70         2.28 - 3.1         2.7           S-352T         E-352         3.50         3.00 - 4.1         3.2           S-452T         E-452         4.50         3.90 - 5.1         3.7           S-562T         E-562         5.60         5.00 - 6.5         4.5           S-822T         E-822         8.20         6.56 - 9.8         3.1	to - 0.20
S-102T         E-102         1.00         0.88 - 1.3         1.7           S-152T         E-152         1.50         1.28 - 1.7         2.0           S-202T         E-202         2.00         1.68 - 2.3         2.3           S-272T         E-272         2.70         2.28 - 3.1         2.7           S-352T         E-352         3.50         3.00 - 4.1         3.2           S-452T         E-452         4.50         3.90 - 5.1         3.7           S-562T         E-562         5.60         5.00 - 6.5         4.5           S-822T         E-822         8.20         6.56 - 9.8         3.1	to - 0.25
S-152T         E-152         1.50         1.28 - 1.7         2.0           S-202T         E-202         2.00         1.68 - 2.3         2.3           S-272T         E-272         2.70         2.28 - 3.1         2.7           S-352T         E-352         3.50         3.00 - 4.1         3.2           S-452T         E-452         4.50         3.90 - 5.1         3.7           S-562T         E-562         5.60         5.00 - 6.5         4.5           S-822T         E-822         8.20         6.56 - 9.8         3.1	to - 0.32
S-202T         E-202         2.00         1.68 - 2.3         2.3           S-272T         E-272         2.70         2.28 - 3.1         2.7           S-352T         E-352         3.50         3.00 - 4.1         3.2           S-452T         E-452         4.50         3.90 - 5.1         3.7           S-562T         E-562         5.60         5.00 - 6.5         4.5           S-822T         E-822         8.20         6.56 - 9.8         3.1	to - 0.37
S-272T         E-272         2.70         2.28 - 3.1         2.7           S-352T         E-352         3.50         3.00 - 4.1         3.2           S-452T         E-452         4.50         3.90 - 5.1         3.7           S-562T         E-562         5.60         5.00 - 6.5         4.5           S-822T         E-822         8.20         6.56 - 9.8         3.1	to - 0.40
S-352T     E-352     3.50     3.00 - 4.1     3.2     0.8 lpmin.     - 0.20       S-452T     E-452     4.50     3.90 - 5.1     3.7     - 0.22       S-562T     E-562     5.60     5.00 - 6.5     4.5     - 0.25       S-822T     E-822     8.20     6.56 - 9.8     3.1     - 0.25	to - 0.42
S-452T     E-452     4.50     3.90 - 5.1     3.7     - 0.22       S-562T     E-562     5.60     5.00 - 6.5     4.5     - 0.25       S-822T     E-822     8.20     6.56 - 9.8     3.1     - 0.25	to - 0.45
S-562T         E-562         5.60         5.00 - 6.5         4.5         - 0.25           S-822T         E-822         8.20         6.56 - 9.8         3.1         - 0.25	to - 0.47
S-822T E-822 8.20 6.56 - 9.8 3.1 - 0.25	to - 0.50
	to - 0.53
	to - 0.45
S-103T   E-103   10.0   8.00 - 12.4   3.5     -0.25	to - 0.45
S-123T E-123 12.0 9.60 - 14.4 3.8 1.0 max - 0.25	to - 0.45
S-153T E-153 15.0 12.0 - 18.0 4.3 (I <sub>30</sub> /Ip) - 0.25	to - 0.45
S-183T E-183 18.0 16.0 - 20.0 4.6 - 0.25	to - 0.45
S-223T 22.5 20.0 - 25.0 5.3 - 0.25	to - 0.45

- 1: Pinch-off current and limiting current are measured by pulse wave at 25 °C environment temperature
- <sup>2</sup>: Temperature coefficient is calculated from measurements at 25 and 50 °C.

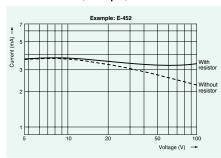




#### Influence of environment temperature on power and pinch-off current rating



# Current - voltage characteristics with and without resistor (example)



# Recommended mounting pad dimensions (S series only)



#### S-202 S-152 Rec

| Rated power: 300 mW | Product number | E-102 | E-152 | E-202 | E-272 | E-352 | E-452 | E-562 | E-822 | E-103 | E-123 | E-153 | E-183 | Recommended | 1 MΩ | 390 kΩ | 240 kΩ | 120 kΩ | 82 kΩ | 56 kΩ | 39 kΩ | 20 kΩ | 15 kΩ | 11 kΩ | 9.1 kΩ | 7.5 kΩ | resistance value |

How to compensate current reduction due to heat up of the CRD For currents of 1 mA or more resistors can be used together with CRDs to compensate for current decreases and fluctuations. The following values are typical for compensation resistors.

Product number | S-102 | S-152 | S-202 | S-272 | S-352 | S-452 | S-562 | S-822 | S-103 | S-123 | S-153 | S-183 | S-223

1.1 ΜΩ 430 ΚΩ 300 ΚΩ 200 ΚΩ 130 ΚΩ 91 ΚΩ 62 ΚΩ 27 ΚΩ 18 ΚΩ 15 ΚΩ 12 ΚΩ 9 ΚΩ 5.6 ΚΩ

R

Rated power: 500 mW

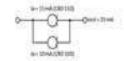
Recommended

#### Reliability data

neliability uata				
Item	Test conditions	Criteria		
Resistance to soldering heat	10 s at 260 °C (wave soldering)	Δ lp ± 5%		
Solderability	3 s at 245 °C Flux material: Rosin 25%, propanol 75%	More than 90% soldered		
Dry heat	1000 hours at 150 °C			
Damp heat (CRD S)	1000 hours at 85 °C and 85% humidity			
Damp heat (CRD E)	1000 hours at 70 °C and 90% humidity			
Temperature cycle / thermal shock (CRD S)	10 cycles as below: 1 55 °C for 15 minutes 2. Room temperature for 15 minutes 3. 150 °C for 15 minutes 4. Room temperature for 15 minutes	Δ lp ± 5%		
Temperature cycle / thermal shock (CRD E)	5 cycles as below: 1 25 °C for 30 minutes 2. Room temperature for 15 minutes 3. 150 °C for 30 minutes 4. Room temperature for 15 minutes			

### **CRD** for higher currents

CRDs can be used in row to amplify permissable current.



#### CRD for higher voltages

Using CRDs in row with Zener diodes allows the use of stable currents at higher voltage values.

# Dynamic characteristics (voltage - current)

