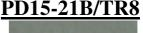


Technical Data Sheet

1206 Package Silicin PIN Photodiode

Features

- Fast response time
- High photo sensitivity
- Small junction capacitance
- Package in 8mm tape in "7" diameter reel
- Pb free
- The product itself will remain within RoHS compliant version.





Descriptions

• PD15-21B/TR8 is a high speed and high sensitive PIN photodiode in miniature flat top view lens SMD package and it is molded in a black plastic. The device is Spectrally matched to infrared emitting diode.

Applications

- High speed photo detector
- Copier
- Game machine

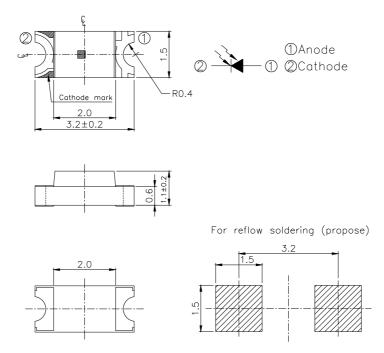
Device Selection Guide

LED Part No.	Chip	Lens Color	
LED Fart No.	Material	Lelis Coloi	
PD15-21B/TR8	Silicon	Black	

http://www.everlight.com Prepared date : 02-15-2008



Package Dimensions



Notes: 1.All dimensions are in millimeters 2.Tolerances unless dimensions ±0.1mm

Absolute Maximum Ratings (Ta=25°C)

Parameter	Symbol	Rating	Units
Reverse Voltage	V _R	32	V
Operating Temperature	T _{opr}	-25 ~ +85	°C
Storage Temperature	T _{stg}	-40 ~ +100	°C
Soldering Temperature *1	T _{sol}	260	°C
Power Dissipation at(or below)	P _c	150	mW
25°C Free Air Temperature			

Notes: *1:Soldering time \leq 5 seconds.



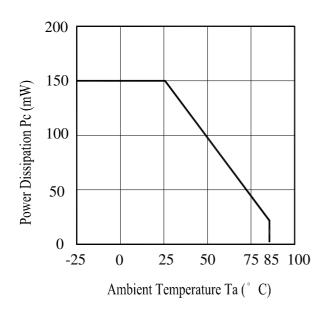
Electro-Optical Characteristics (Ta=25°C)

Parameter	Symbol	ibol Condition		Тур	Max	Unit
Rang Of Spectral Bandwidth	λ _{0.5}		730		1100	nm
Wavelength Of Peak Sensitivity	λp			940		nm
Open-Circuit Voltage	V _{OC}	$\frac{\text{Ee}=5\text{mW}/\text{cm}^2}{\lambda_{\text{P}}=940\text{nm}}$		0.42		V
Short-Circuit Current	I _{SC}	$\frac{\text{Ee}=1\text{mW}/\text{cm}^2}{\lambda_{\text{P}}=875\text{nm}}$		0.8		μA
Reverse Light Current	IL	$Ee=1mW / cm^{2}$ $\lambda_{P}=875nm$ $V_{R}=5V$	0.2	0.8		μA
Dark Current	I _D	$Ee=0mW / cm^{2}$ $V_{R}=10V$			10	nA
Reverse Breakdown Voltage	B _{VR}	Ee=0mW /cm ² I_R =100 μ A	32	170		V
Total Capacitance	Ct	$Ee=0mW / cm^{2}$ f=1MHz V _R =5V		5		pF
Rise Time	t _r	V _R =5V		6		
Fall Time	t _f	$R_L=1000\Omega$		6		nS



Typical Electro-Optical Characteristics Curves

Fig.1 Power Dissipation vs. Ambient Temperature



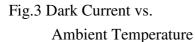


Fig.2 Spectral Sensitivity

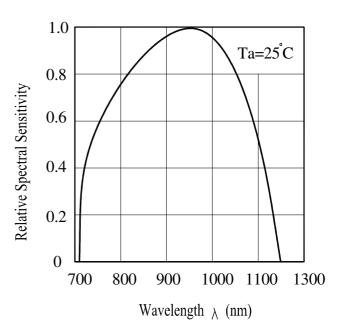
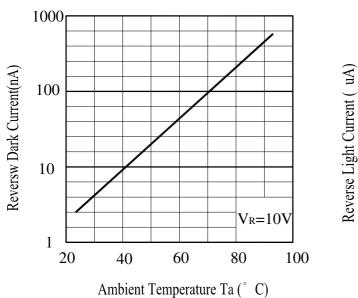


Fig.4 Reverse Light Current vs.





Everlight Electronics Co., Ltd. Device No : DTD-152-139 http://www.everlight.com Prepared date : 02-15-2008 Rev 2Page: 4 of 10Prepared by : Jaine tsai



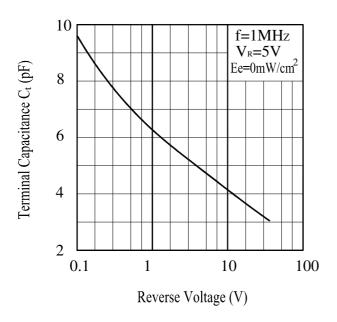
Typical Electro-Optical Characteristics Curves

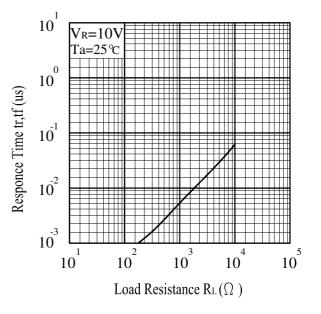
Fig.5 Terminal Capacitance vs.

Fig.6 Response Time vs.

Reverse Voltage







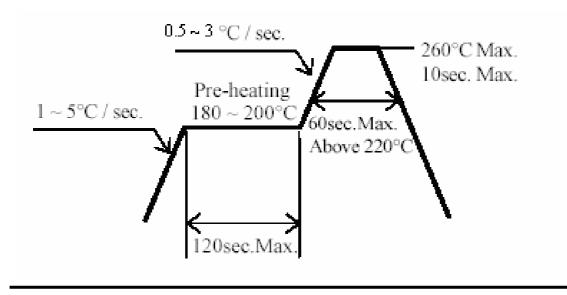


Precautions For Use

1. Over-current-proof

Customer must apply resistors for protection, otherwise slight voltage shift will cause big current change (Burn out will happen).

- 2. Storage
 - 2.1 Do not open moisture proof bag before the products are ready to use.
 - 2.2 Before opening the package, the LEDs should be kept at 30° C or less and 90%RH or less.
 - 2.3 The LEDs should be used within a year.
 - 2.4 After opening the package, the LEDs should be kept at 30° C or less and 70%RH or less.
 - 2.5 The LEDs should be used within 168 hours (7 days) after opening the package.
 - 2.6 If the moisture absorbent material (silica gel) has faded away or the LEDs have exceeded the storage time, baking treatment should be performed using the following conditions.Baking treatment : 60±5°C for 24 hours.
- 3. Soldering Condition
- 3.1 Lead solder temperature profile



http://www.everlight.com Prepared date : 02-15-2008



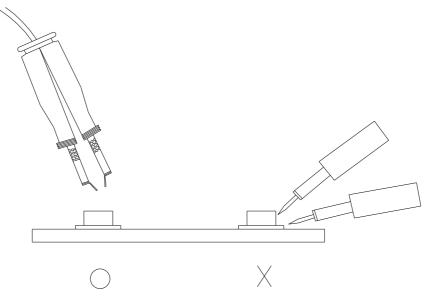
- 3.2 Reflow soldering should not be done more than two times.
- 3.3 When soldering, do not put stress on the LEDs during heating.
- 3.4 After soldering, do not warp the circuit board.

4.Soldering Iron

Each terminal is to go to the tip of soldering iron temperature less than 280° C for 3 seconds within once in less than the soldering iron capacity 25W. Leave two seconds and more intervals, and do soldering of each terminal. Be careful because the damage of the product is often started at the time of the hand solder.

5.Repairing

Repair should not be done after the LEDs have been soldered. When repairing is unavoidable, a double-head soldering iron should be used (as below figure). It should be confirmed beforehand whether the characteristics of the LEDs will or will not be damaged by repairing.





Reliability Test Item And Condition

The reliability of products shall be satisfied with items listed below.

Confidence level : 90%

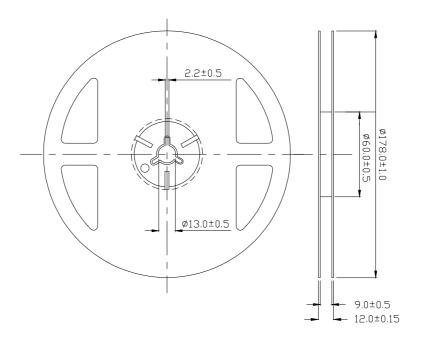
LTPD : 10%

NO.	Item	Test Conditions	Test Hours/	Sample	Failure	Ac/Re
			Cycles	Sizes	Judgement	
					Criteria	
1	REFLOW Soldering	TEMP.∶260°C±5°C	6Mins	22pcs		0/1
		10secs			$I_L \leq L \times 0.8$	
2	Temperature Cycle	H : +100°C 15mins	50Cycles	22pcs		0/1
		5mins			L: Lower	
		$L:-40^{\circ}C$ 15mins			Specification	
3	Thermal Shock	H :+100°C \blacktriangle 5mins	50Cycles	22pcs	Limit	0/1
		✓ 10secs				
		$L:-10^{\circ}C$ 5mins				
4	High Temperature	TEMP. ∶ +100°C	1000hrs	22pcs		0/1
	Storage					
5	Low Temperature	TEMP. ∶ -40°C	1000hrs	22pcs		0/1
	Storage					
6	DC Operating Life	V _R =5V	1000hrs	22pcs		0/1
7	High Temperature/	85℃ / 85% R.H	1000hrs	22pcs		0/1
	High Humidity					



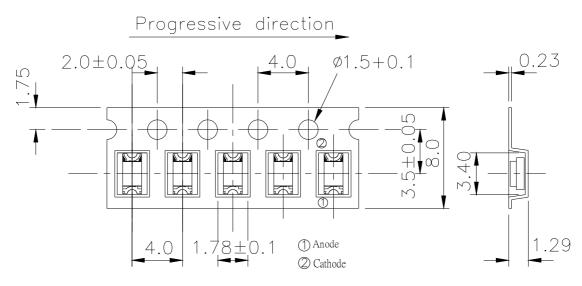
Package Dimensions

1. Reel Dimensions



Note: The tolerances unless mentioned is ± 0.1 mm, Unit = mm

2. Carrier Tape Dimensions:(Quantity: 2000pcs/reel)




Note: The tolerances unless mentioned is ± 0.1 mm, Unit = mm

Everlight Electronics Co., Ltd. Device No : DTD-152-139 http://www.everlight.com Prepared date : 02-15-2008 Rev 2Page: 9 of 10Prepared by : Jaine tsai



PD15-21B/TR8 Packing Procedure

Label Form Specification



CPN: Customer's Production Number P/N : Production Number QTY: Packing Quantity CAT: Ranks HUE: Peak Wavelength REF: Reference LOT No: Lot Number MADE IN TAIWAN: Production Place

Notes

- 1. Above specification may be changed without notice. EVERLIGHT will reserve authority on material change for above specification.
- 2. When using this product, please observe the absolute maximum ratings and the instructions for using outlined in these specification sheets. EVERLIGHT assumes no responsibility for any damage resulting from use of the product which does not comply with the absolute maximum ratings and the instructions included in these specification sheets.
- 3. These specification sheets include materials protected under copyright of EVERLIGHT corporation. Please don't reproduce or cause anyone to reproduce them without EVERLIGHT's consent.

 EVERLIGHT ELECTRONICS CO., LTD.
 Tel: 886-2-2267-2000, 2267-9936

 Office: No 25, Lane 76, Sec 3, Chung Yang Rd,
 Fax: 886-2267-6244, 2267-6189, 2267-6306

 Tucheng, Taipei 236, Taiwan, R.O.C
 http://www.everlight.com

Everlight Electronics Co., Ltd. Device No : DTD-152-139 http://www.everlight.com Prepared date : 02-15-2008 Rev 2Page: 10 of 10Prepared by : Jaine tsai