

Single high-speed RS485 isolated transceiver module (enhanced)



### **FEATURES**

- Integrated high efficiency isolated DC/DC converter
- Two-port isolation (3.0kVDC)
- Operating temperature range: -40°C to +85°C
- High baud rate up to 500kbps
- The bus is able to support 256 nodes at maximum
- Set isolation and ESD bus protection in one
- EN60950 approval

TD321D485H-E / TD521D485H-E, the main function is to convert the logic level to the R\$485 protocol differential level, to achieve signal isolation; is a IC integrated technology to achieve the power isolation, signal isolation, R\$485 communication and bus protection in the One of the R\$485 protocol transceiver module. The product comes with constant pressure isolation power supply, can achieve 3000VDC electrical isolation. Products can be easily embedded in the user equipment, so that equipment can easily achieve R\$485 protocol network connection.

Selection	n Guide							
Certification	Part No.	Mark	Power input (VDC)	Baud rate (bps)	Static Current (mA)	Max. Operating Current (mA)	Isolation power output (typ.)(VDC)	Number of Nodes
OF.	TD321D485H-E	321RHE	3.15-3.45	500k	40	130	5	256
CE	TD521D485H-E	521RHE	4.75-5.25	500k	42	130	5	256

Limit Specifications							
Item Operating Conditions		Min.	Тур.	Max.	Unit		
Input Surge Voltage (1sec.max.)	3.3V series	-0.7		5	\/DC		
	5.0V series	-0.7		7	VDC		
Pin Welding Resistance Temperature	Welding spot is 1.5mm away from the casing, 10 seconds			300	°C		

Input Specif	fications(3.3	V series)					
Item		Symbol		Min.	Тур.	Max.	Unit
Power Supply Input Voltage		VCC		3.15	3.3	3.45	
TVD Lasta Laval	High-level	VIH		<b>0.7V</b> cc	3.3	3.6	VDC
TXD Logic Level	Low-level	VIL		0		0.8	
DVD I I . I I	High-level	Vон		Vcc-0.4	3.1	-	
RXD Logic Level	Low-level	Vol		0	0.2	0.4	
TXD Drive Current		lτ		2		_	
CON Drive Current		Icon		_	-	5	mA
RXD Output Current		<b>I</b> R		_	-	2	
Serial Interface		Compatible with + 3.3	Compatible with + 3.3 V UART interface only				

Item		Symbol	Min.	Тур.	Max.	Unit	
Power Supply Input Voltage		VCC	4.75	5	5.25		
TVD I!- I !	High-level	ViH	0.7Vcc	5	5.5	VDC	
TXD Logic Level	Low-level	VIL	0	-	0.8		
D/D	High-level	Vон	Vcc-0.4	4.8	-		
RXD Logic Level	Low-level	Vol	0	0.2	0.4		
TXD Drive Current		lτ	2	-	_		
CON Drive Current		Icon	-		5	mA	
RXD Output Current		l <sub>R</sub>	-	-	2		
Serial Interface		Compatible with + 5 V UART int	Compatible with + 5 V UART interface only				

**MORNSUN®** 

MORNSUN GUANGZHOU SCIENCE & TECHNOLOGY CO.,LTD.

# Industrial Bus

### TD5(3)21D485H-E Series



Transmission Specifications							
Item		Symbol	Min.	Тур.	Max.	Unit	
Data Delay	TXD Transmit Delay	tτ		-	110		
	RXD Receive Delay	†R			110	ns	
Handoff Delay				5	18	μ \$	

Output Specifications					
Item	Symbol	Min.	Тур.	Max.	Unit
Difference Level	Vdiff(d)	1.5	2	-	VDC
Difference load resistance		54	-		Ω
Difference Input Impedance	-7V≤VCM≤+12V	96	-	-	1.0
Built-in pull-down resistor			120	-	kΩ
Isolation power output voltage*	Nominal input voltage	4.9	5	5.3	VDC
Bus Interface Protection	ESD protect	ESD protection			

Note: \*Isolated output power pins are only available for external pull-up, pull-down resistors (recommended maximum current <25mA), not recommended for other purposes.

Truth Table Specifications						
Transceiver Control	Input		Output			
	CON	TXD	Α	В	RXD	
Send status	0	1	1	0	1	
	0	0	0	1	1	
	CON	VA-VB	RXD			
Receive status	1	≥-50mV	1			
	1	≤-200mV	0			
	1	-200mV <v<sub>A-V<sub>B</sub>&lt;-50mV</v<sub>	Uncertain state			

General Specifications		
Item	Operating Conditions	Value
Isolation Voltage	Testing for 1 minute, leakage current <1mA	3000VDC
Insulation Resistance	Isolation voltage 500VDC	$1000M\Omega$ (input-output)
Operating Temperature		-40°C to +85°C
Transportation and Storage Temperature		-50°C to +105°C
Operating Humidity	Non-condensing	10% - 90%
Safety Standard		EN60950
Safety Certification		EN60950
Safety Class		CLASS III

Physical Specifications	
Dimensions	DIP10
Weight	1.90g (Typ.)
Cooling Method	Free air convection

EMC Sp	pecification	ns		
EMI	CE	CISPR32/EN55032	CLASS A (see Fig. 3)	
	ESD  EFT  Surge	IEC/EN 61000-4-2	Contact ±4kV (A, B port)	Perf. Criteria B
		IEC/EN 61000-4-2	Contact ±8kV (see Fig.2, A, B port)	Perf. Criteria B
EMC		IEC/EN 61000-4-4	±2kV (see Fig.2, A,B port)	Perf. Criteria B
EIVIO		IEC/EN 61000-4-5	±2kV (Bare component, A, B port)	Perf. Criteria B
		IEC/EN 61000-4-5	±4kV (see Fig.2, A, B port)	Perf. Criteria B
	CS	IEC/EN 61000-4-6	3Vr.m.s	Perf. Criteria A

**MORNSUN®** 

MORNSUN GUANGZHOU SCIENCE & TECHNOLOGY CO.,LTD.



#### **Application Precautions**

- 1. Please read the instructions carefully before use; contact our technical support if you have any problem;
- 2. Do not use the product in hazardous areas;
- 3. Use DC power supply for the product and 220V AC power supply is prohibited;
- 4. Do not dismount and assemble the product without permission to avoid failure or malfunction of equipment;

#### After-sales service

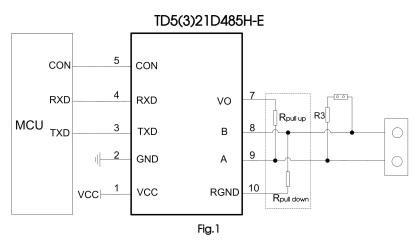
- 1. Ex-factory inspection and quality control have been strictly conducted for the product; if there occurs abnormal operation or possibility of failure of internal module, please contact the local representative or our technical support;
- The warranty period for the product is 3 years as calculated from the date of delivery. If any quality problem occurs under normal use within the warranty period, the product can be repaired or changed for free.

#### Applied circuit

Refer to the RS485 Industrial Bus Interface Isolating Module Application Manual.

#### Design Reference

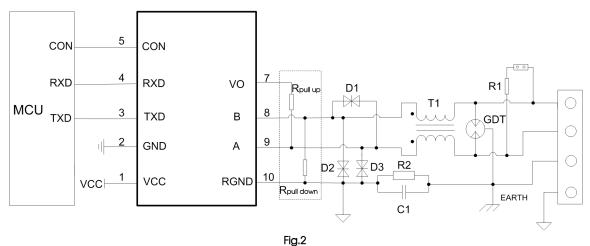
#### 1. Typical application circuit



As shown in Figure 1, TD5 (3) 21D485H-E isolated transceiver module typical connection circuit, which TD521D485H-E module must use 5V power supply, the module TXD, RXD and CON pin interface matching level of 5V, does not support 3.3V system level, TD321D485H-E module must use 3.3V power supply, the module TXD, RXD and CON pin interface matching level of 3.3V, does not support 5V system level. R pull-up, R pull-down for the external reserve pull-down resistor, according to the actual situation to choose whether the need for external pull-down resistor. TD5 (3) 21D485H-E Isolated transceiver module has built-in  $120k\,\Omega$  pull-down resistor, under normal circumstances the use of internal pull-up, pull-down resistor to meet the demand.

#### 2. Recommended port protection circuit

#### TD5(3)21D485H-E



Notes:Twisted pair shield grounded reliably.

**MORNSUN®** 

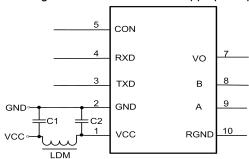
MORNSUN GUANGZHOU SCIENCE & TECHNOLOGY CO.,LTD.



#### Parameter declaration:

Components	Recommended parameters	Components	Recommended parameters
R1	<b>120</b> Ω	R2	<b>1M</b> Ω
C1	102,2kV	D1	SMBJ12CA
T1	ACM2520-301-2P	D2、D3	SMBJ6.5CA
GDT	S30-A90X	Rpull up 、 Rpull down	Select the appropriate resistance matching network

As the module internal A / B line comes with ESD protection, so users generally apply to the environment in good circumstances without additional ESD protection devices, as shown in Figure 1, the typical connection circuit. But if the application environment is relatively poor) such as high voltage power, lightning and other environments), it is recommended that users must be in the module A / B line side plus TVS tube, common mode inductors, Gas discharge tube, shielded twisted pair or the same network single point Earth and other protective measures. Therefore, the recommended application circuit shown in Figure 2, the recommended parameters as shown in the table. Recommended circuit diagram and parameter values for reference only, according to the actual situation to determine whether the need for circuit diagram of the device and the appropriate parameter values.



Components	Recommended parameters
C1 C2	1uF/16V
LDM	CD43-12uH

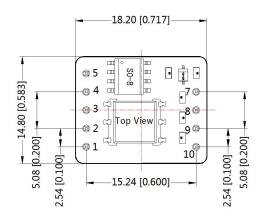
Fig.3

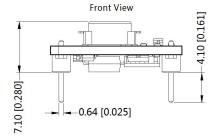
#### 3. Precautions

- 1) Hot swapping is not supported.
- 2) TD521D485H-E is not compatible with 3.3V TTL level; TD321D485H-E is not compatible with 5V TTL level.
- 3) Module 6 feet are not drawn, this pin is left when the pin 10 is not used.
- 4) Data transmission line, please use shielded twisted pair, the same network of shielding the single point of the earth.
- 5) From the truth table characteristics can be seen, The series of embedded isolated RS-485 transceiver module is in the CON pin is low to send data, CON pin is high when receiving data, and the general 485 transceiver chip transceiver control level is the opposite. Therefore, if the customer wants to change with the ordinary 485 transceiver chip transceiver control level is the same, Then recommend the customer in the MCU and CON feet between a transistor reverse circuit.
- 6) From the truth table characteristics, the series of embedded isolated RS-485 transceiver module when the A / B line differential voltage greater than or equal to -50mV, the module receiving level is high; when the A / B line differential voltage is less than or equal to -200mV , The module receiving level is low; when the A / B line differential voltage is greater than -200mV and less than -50mV, the module receiving level is uncertain, the design to ensure that the module is not receiving the state. So the user in the RS-485 network design or application, according to the actual situation to decide whether to add  $120\,\Omega$  termination resistor. Principle of use: Regardless of whether the RS-485 network is static or dynamic, it is necessary to ensure that the differential voltage of A / B line is not between -200mV and -50mV. Otherwise, the data communication error will occur.
- 4. For more information, please find the application note on www.mornsun-power.com



### Dimensions and Recommended Layout

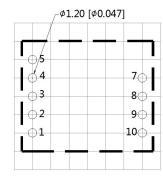




Note: Unit:mm[inch]

Pin diameter tolerances : $\pm 0.10[\pm 0.004]$ General tolerances: $\pm 1.0[\pm 0.039]$ 





Note: Grid 2.54\*2.54mm

Pin-Out		
Pin	Name	Function
1	VCC	Input Power+
2	GND	GND
3	TXD	Send Pin
4	RXD	Receiving Pin
5	CON	Send&Receiving Control Pin
7	Vo	Isolation Power Output +5V
8	В	TD_D485H(-E) B Pin
9	Α	TD_D485H(-E) A Pin
10	RGND	Isolation Power Output RGND

#### Notes:

- Packing information please refer to Product Packing Information which can be downloaded from www.mornsun-power.com. Packing bag number: 58240010;
- 2. Unless otherwise specified, data in this datasheet should be tested under the conditions of Ta=25°C, humidity<75% when inputting nominal voltage and outputting rated load;
- 3. PCB surface may be micro-color difference, is a normal phenomenon, does not affect the use of the product;
- 4. All index testing methods in this datasheet are based on our Company's corporate standards;
- 5. The performance indexes of the product models listed in this datasheet are as above, but some indexes of non-standard model products will exceed the above-mentioned requirements, and please directly contact our technician for specific information;
- We can provide product customization service;
- 7. Specifications of this product are subject to changes without prior notice;
- 8. Our products shall be classified and stored after being scrapped, and shall be handled by qualified units.

## Mornsun Guangzhou Science & Technology Co., Ltd.

Address: No. 5, Kehui St. 1, Kehui Development Center, Science Ave., Guangzhou Science City, Luogang District, Guangzhou, P. R. China Tel: 86-20-38601850-8801