

Luocun Industrial zone Nanhai District Foshan city

Guangdong Province China E-mail:vecof@vansonic.net

廣東省佛山市南海區羅村工業區 郵編:528226

Specification 規格書

品名 (Product Name)	揚聲器 (Speaker)
料號 (Model No.)	P28CRG08-2-N50BD-W

Revision History			
Version	Date	Description	Author
00	2016/07/20	Creation	LHN
01	2016/09/02	更新規格	LHN
02	2017/02/21	更新曲线,增加喇叭盆架耐压力规格	CXY
03	2017/04/17	变 更* 处 公差及增加喇叭側邊黑膠最大尺寸 标 示	CXY

核準 (Approval)	高紅華	2017/04/17
審查 (Check)	曾憲財	2017/04/17
設計(Design)	鄧水龍	2017/04/17
制作 (Author)	蔡杏儀	2017/04/17

VECT Vanson Electronics(Nanhai) Co., Ltd.

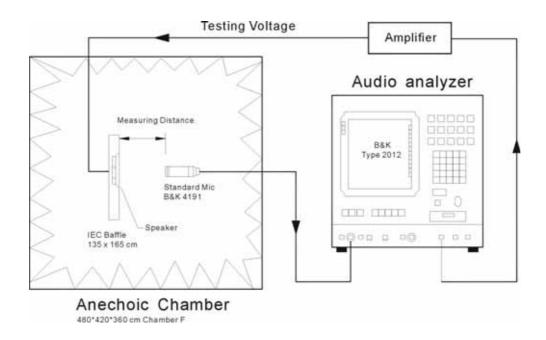
Luocun Industrial zone Nanhai District Foshan city Guangdong Province China

TEL:+86-757-8853 6828 FAX:+86-757-8853 6826 E-mail: vecof@vansonic.net

	TEL;+86-757-8853 6828 FAX:+86-757-8853 6826 E-mail: vecof@vansonic.net			
1.	MODEL:	P28CRG08-2-N50BD-W		
2	Dimension & Weight	Outer Diameter		
		Baffle Opening		
		Height Refer to drawing Weight 5.5 Grams		
3	Magnet	Materials Rare Earth Size ⋪ 13.4*1.8 mm		
4.	DC Resistance	8 ± 15 % ohms On Ohm Meter		
5.	Power Rating	Normal 1.0 Watts Maximum 1.5 Watts Sine Wave.		
		Normal Watts Maximum Watts Square Wave.		
6.	Resonant Frequency	650 ± 120 Hz.		
7.	Output Sound Pressure	102 ± 3 db 1.0 Watt. 0.1 Meter		
	Level (S.P.L.)	Average at 800 , 1000 , 1200 , 1500 Hz		
8.	Frequency Range	FO ~ 20000 Hz. Average SPL - 10 db.		
9.	Distortion	Less than 15% Fo-10kHz, 1.0 Watt. 0.1 Meter		
10	Abnormal Sound test	Must be Normal Tested By 2.83 Volts. Sine Wave.		
11	Load Test	Pink noise with HPF(High Pass Filter 235HZ-3db/Oct) 2.83 Volts. (RMS.) 96 Hours.		
12	Waterproof Level	IPX5		
13	Polarity	Diaphragm shall move Forward while Apply a Positive DC Signal to the " + "		
		or " Marked " Terminal.		
Abo	Above Measuring condition under temperature : 15~35℃ R.H. 25 ~75%. According to standard GB/T12060.5-2011			
Ме	Mechanical and vibration test			
14	High Temperature	+ 85 ± 2 °C Humidity Random for 96 Hours. (GB2423.2-81)		
15	Low Temperature	− 40 ± 2 °C Humidity Random for 96 Hours. (GB2423.1-81)		
16	Humidity	+ 40 \pm 2 °C Relative Humidity (RH) 90 ~ 95 % 96 Hours.		
17	Vibration	Frequency 30 ± 15 Hz, Amplitude 1.5 mm for 3 Hours. (GB11606.8-89)		
18	Drop test	75 CM free falling on Concrete floor, 10 times. (GB2423. 8-81)		
Af	After test leave speakers at room temperature for 1 hour, SPL shall not deviate by \pm 3 db from pre-test			
Measurement, and meet above spec. item 6. 7. 8. 9. 10.				
10	19 Temperature Cycle test – 40 ~ + 85 °C 4 Cycles Temperature test. (GB5170.18-87)			
19	Tomporation of the tool	After test leave speakers at room temperature for 1 hour, SPL shall not deviate by \pm 3 db from pre-test		
		temperature for 1 hour, SPL shall not deviate by \pm 3 db from pre-test		
Afte				

Test method and User precaution.

- 1. Characteristics measured according to standard GB/T12060.5-2011
 - 1.1 Except other specified, measuring are under Temperature 15~35℃ R.H. 25 ~75%
 - 1.2. Judgement condition Temperature 20 ±2 R.H. 63~67%
 - 1.3 .Product shelf life is valid for 12 months only.
- 2. Output Sound Pressure Level (S.P.L.) and distortion testing setup



3. Environment & Mechanical test:

3.1 High Temperature: GB2423.2-81

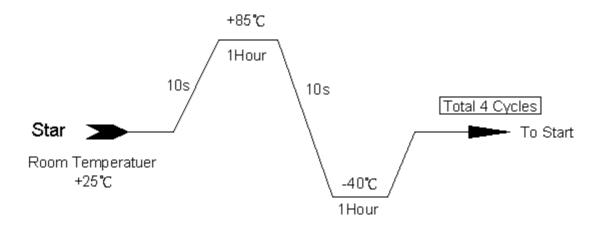
After exposure the speaker in the + 85 ± 2 °C chamber for 96 hours, then leave the speaker at room temperature for 1 hour, the SPL should not deviate by \pm 3 db, and resonant frequency should not deviate by \pm 50 Hz, compare with pre-test measurement.

3.2 Low Temperature: GB2423.1-81

After exposure the speaker in the -40 ± 2 °C chamber for 96 hours, then leave the speaker at room temperature for 1 hour, the SPL should not deviate by \pm 3 db, and resonant frequency should not deviate by \pm 50 Hz, compare with pre-test measurement.

3.3 Temperature cycle: GB5170.18-87

After exposure the speaker in the chamber, temperature cycle setting as below shows, SPL should not deviate by \pm 3 db, and resonant frequency should not deviate by \pm 80 Hz, compare with pre-test measurement.



3.4 Humidity: GB5170.18-87

After exposure the speaker in the + 40 ± 2 °C, relative humidity 90% ~ 95% chamber for 96 hours, then leave the speaker at room temperature for 6 hours, the SPL should not deviate by ±3 db, and resonant frequency should not deviate by ±50 Hz, compare with pre-test measurement.

3.5 Vibration: GB11606.8-89

Frequency 30 ± 15 Hz, Amplitude 1.5 mm for 3 Hours. After test, SPL shall not deviate by ±3 db from pre-test measurement,

3.6 Load test: GB/T 9396-1996

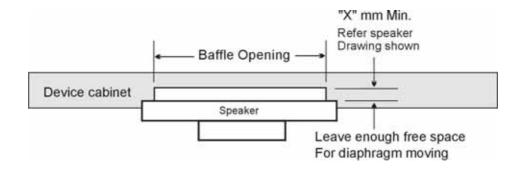
Speaker should not fail after apply 20 \sim 20K Hz pink noise with HPF rated power input (RMS), 96 hours. After test, SPL shall not deviate by ± 3 db from pre-test measurement,

3.7 Drop test: GB2423. 8-81

75 cm free falling on concrete floor, 10 times. After test, SPL shall not deviate by ± 3 db from pre-test measurement,

4. Mounting precaution

In order to keep speaker work normally, there shall leave enough free space for diaphragm moving, minimum distance required is marked in speaker mechanical drawing.



5. Measuring & standard referenced

Abstract from GB/T12060.5-2011 and IEC 60268-5:2007 methods of measurement for main characteristics of loud speakers.

5.1 Rated sine voltage.

It is stipulated by manufacturer, sine signal voltage that make speaker work continuously in rated frequency range, but the speaker wouldn't be damaged heartily or mechanically. The persist time of the voltage is 1 hour.

5.2 The rated sine power.

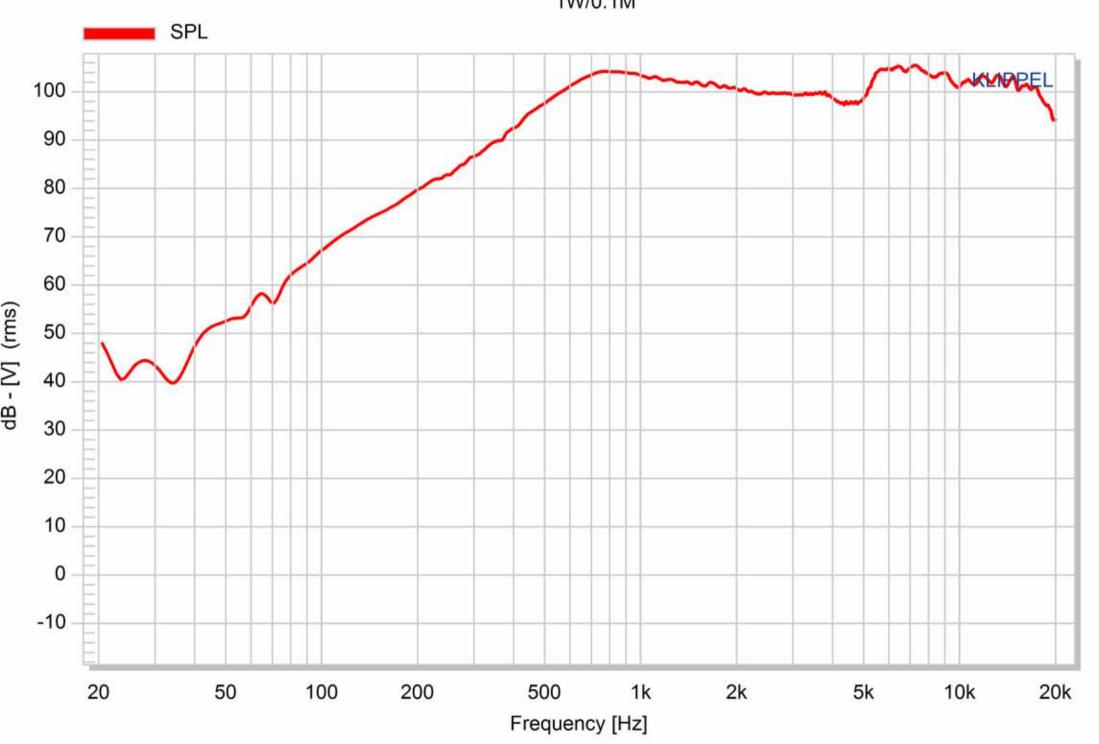
The rated sine power is corresponding with the rated sine voltage, its definition is U_s^2/R , Us indicates the maximum sin voltage, R indicates the rated impedance.

5.3 The rated noise power.

The rated noise power is corresponding with the rated noise voltage, its definition is U_n^2/R , Un indicates the rated noise voltage, R indicates the rated impedance.

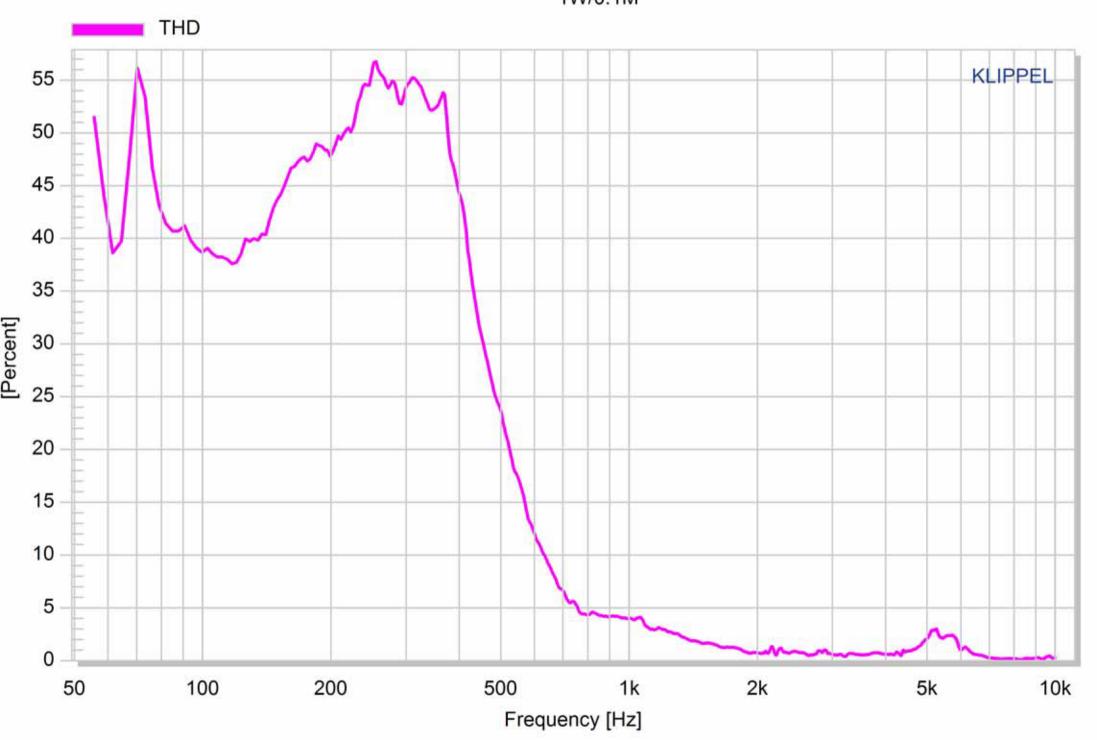
P28CRG08-2-N50BD-W

1W/0.1M



P28CRG08-2-N50BD-W

1W/0.1M



P28CRG08-2-N50BD-W

