Wide input voltage , non-isolated & regulated single output





FEATURES

- Efficiency up to 92%
- Low ripple & noise
- Short circuit protection and overheat protection
- Pin-out compatible with LM78XX series
- Operating temperature range: -40[™] to +85[™]
- Subminiature SIP package, meeting requirements of UL94-V0

Patent Protection RoHS

K78xx-2000(L) series are high efficiency switching regulators and ideal substitutes of 78 series three-terminal linear regulators. Efficiency of product is up to 92%, it is featured with low loss, low radiation and no heat sink requirement. They are widely used in industrial control, instrumentation, and electric power applications.

Selection Guide						
	Input Voltage (VDC) Output			Efficiency (%/Typ.)	Max.	
Part No.	Nominal (Range)	Output Voltage (VDC)	utput Voltage (VDC) Output Current (mA)		Capacitive Load(µF)	
K7801-2000L	12 (4.75-18)	1.5	2000	79/76		
K78X2-2000	12 (4.75-18)	1.8	2000	81/79		
K7802-2000	12 (4.75-18)	2.5	2000	85/83	1000	
K7803-2000(L)	12 (4.75-18)	3.3	2000	87/86	1000	
K7805-2000(L)	12 (7-18)	5	2000	91/88		
K78X6-2000(L)	12 (8.5-18)	6.5	2000	92/91		

Input Specifications							
Item	Operating Conditions	Min.	Тур.	Max.	Unit		
No-load Power Consumption	Input voltage range	_	0.09	0.18	W		
Input Filter		Capacitor filter					
Hot Plug		Unavailable					

perating Conditions 20% load, input voltage range put voltage range	Min	Typ. ±2	Max. ±3	Unit
put voltage range			±3	
·		.0.5		
		±0.5	±0.75	%
0%-100% load		±0.5	±1.0	
OMHz bandwidth (refer to Fig. 2)		25	45	mVp-p
-40°C to +85°C		-	±0.03	%/℃
IC built-in		160		°C
	Continuous, self-recovery			
		100	250	mV
Nominal input, 25% load step change		0.5	3	ms
		60		°C/W
	10°C to +85°C C built-in ominal input, 25% load step change	ominal input, 25% load step change	10°C to +85°C	10°C to +85°C

MORNSUN®

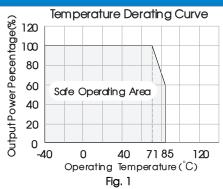
MORNSUN GUANGZHOU SCIENCE & TECHNOLOGY CO.,LTD.

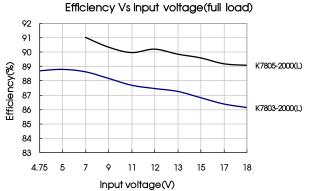
Item	Operating Condition	Min.	Тур.	Max.	Unit
Operating Temperature*	Derating if the temperature \geq 71 $^{\circ}$ C (see Fig. 1)	-40	-	85	
Storage Temperature		-55		125	~
Pin Welding Resistance Temperature	Welding spot is 1.5mm away from the casing, 10 seconds			300	
Storage Humidity	Non-condensing		-	95	%RH
Switching Frequency	100% load, input voltage range	300	340	380	KHz
MTBF	MIL-HDBK-217F@25°C	2000		_	K hours

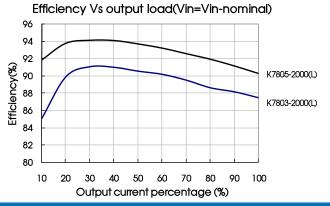
Physical Specifications		
Casing Material		Black flame-retardant and heat-resistant plastic (UL94-V0)
Package Dimensions	K78xx-2000	11.50*9.00*17.50mm
	K78xx-2000L	11.50*9.00*19.00mm
Weight		4.0g(Typ.)
Cooling Method		Free air convection

EMC S	Specifications			
EMI	Conducted Disturbance	CISPR22/EN55022	CLASS B (see Fig. 4-2) for recommended circle	uit)
CIVII	Radiated Emission	CISPR22/EN55022	CLASS B (see Fig. 4-2) for recommended circle	uit)
	Electrostatic Discharge	IEC/EN 61000-4-2	Contact ±4KV	perf. Criteria B
	Radiation Immunity	IEC/EN 61000-4-3	10V/m	perf. Criteria A
	EFT	IEC/EN 61000-4-4	±1KV (see Fig. 4-1) for recommended circuit)	perf. Criteria B
EMS	Surge Immunity	IEC/EN 61000-4-5	±1KV (see Fig. 4-1) for recommended circuit)	perf. Criteria B
	Conducted Disturbance Immunity	IEC/EN 61000-4-6	3Vr.ms	perf. Criteria A
	Voltage dip, drop and short interruption	IEC/EN 61000-4-29	0%-70%	perf. Criteria B

Product Characteristic Curve

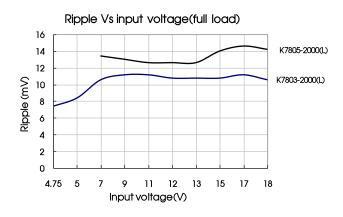


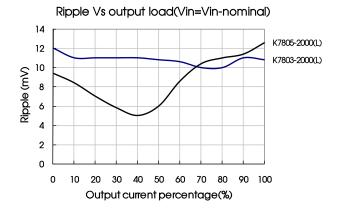




MORNSUN®

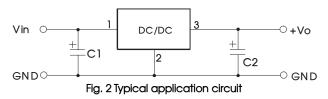
MORNSUN GUANGZHOU SCIENCE & TECHNOLOGY CO.,LTD.





Design Reference

1. Typical application circuit

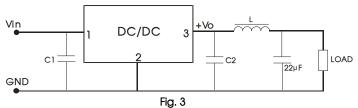


Part No.	C1 (ceramic capacitor)	C2 (ceramic capacitor)	
K7801-2000L		22µF/6.3V	
K78X2-2000		22µF/6.3V	
K7802-2000	10F/05\/	22µF/6.3V	
K7803-2000(L)	10µF/25V	22µF/6.3V	
K7805-2000(L)		22µF/16V	
K78X6-2000(L)		22µF/16V	

Notes:

- ① C1 and C2 are required and should be connected close to the pin terminal of the module.
- ② Capacitance of C1 and C2 refers to the table, which may be increased appropriately based on actual requirement, and a tantalum capacitor or a low ESR electrolytic capacitor may also be used.
- 3 No parallel connection and plug and play.

To reduce the output ripple furtherly, it is suggested to connect a "LC" filter at the output terminal, and recommended value of L is 10µH-47µH.



2. EMC solution-recommended circuit

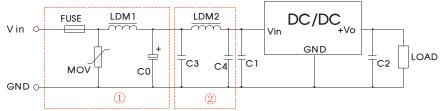


Fig. 4 Recommended EMC circuit

FUSE	MOV	LDM1	C0	C3	C4	C1/C2	LDM2
Selected based on the actual input current from the customer	\$14K20	82µH	680µF /50V	4.7µF /50V	10µF/25V	Refer to Fig.2	12µH

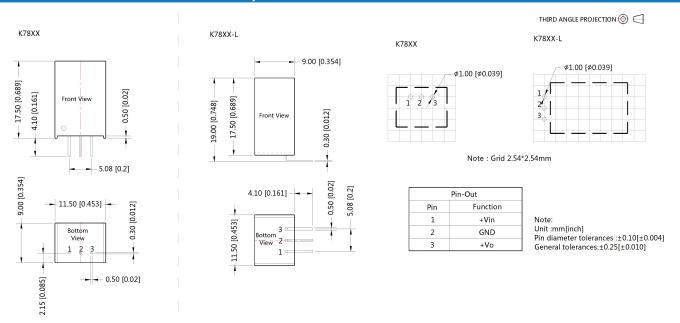
Note: Part ① in the Fig. 4 is for EMS test, part ② is for EMI filtering; parts ① and ② can be added based on actual requirement.

- 3. It is not allowed to connect modules output in parallel to enlarge the power
- 4. For more information please find the application notes on www.mornsun-power.com

MORNSUN®



Dimensions and Recommended Layout



Notes:

- Packing Information please refer to 'Product Packing Information'. Packing bag number: 58210021(K78xx-2000), 58210027 (K78xx-2000L);
- 2. The max. capacitive load should be tested within the input voltage range and under full load conditions;
- Unless otherwise specified, data in this datasheet should be tested under the conditions of Ta=25°C, humidity<75% when inputting nominal voltage and outputting rated load;
- 4. All index testing methods in this datasheet are based on our Company's corporate standards;
- 5. The performance indexes of the product models listed in this manual are as above, but some indexes of non-standard model products will exceed the above-mentioned requirements, and please directly contact with our technician for specific information;
- 6. We can provide product customization service;
- 7. Specifications of this product are subject to changes without prior notice.

Mornsun Guangzhou Science & Technology Co., Ltd.

Address: No. 5, Kehui St. 1, Kehui Development Center, Science Ave., Guangzhou Science City, Luogang District, Guangzhou, P. R. China Tel: 86-20-38601850-8801 Fax: 86-20-38601272 E-mail: info@mornsun.cn