

MESSRS	i. :		
AGENT	:		

SPECIFICATION OF PYROELECTRIC PASSIVE INFRARED SENSOR

MODEL NO.	:	SBG4L46-711
PART NO.	:	

NIPPON CERAMIC CO., LTD.

176-17 Hirooka, Tottori-shi, 689-1193 JAPAN TEL: +81-857-53-4666 FAX: +81-857-53-3532

	122110100	
APPROVED BY	CHECKED BY	DRAWN BY

MODEL NO. :	DRAWING NO.	REV:	PAGE	
SBG4L46-711 PART NO. :	_	Α	1/9	NIPPON CERAMIC CO., LTD.
				-



Scope

This specification describes a pyroelectric passive infrared sensor supplied by NIPPON CERAMIC CO.,LTD.

Type of sensor

Balanced differential(series opposed type.)

Physical configuration

1) Package : TO-5 metal can with dimensions shown in Figure 1-c

(Ni-plated)

2) Element geometry : Four sensitive areas 1.0 mm * 1.0 mm and

spaced 1.0 mm apart.


3) Element orientation : See Figure 1-b

4) Lead configuration : See Figure 1-c,1-d

5) Code

Lot number is marked on top surface of detector.

To show last one digit of the A.D. year and week of the year of a inspection completion. Nicera Identification code.



MODEL NO. :	DRAWING NO.	REV :	PAGE	
SBG4L46-711				_
PART NO. :		Α	2/9	NIPPON CERAMIC CO., LTD.



Electrical characteristics (at 25 (+/-) 5 degC)

1) Circuit configuration : Three-terminal sensor with source follower

See Figure 2

2) Operating voltage : 1 ~ 15 V dc (Rs: 470kohm)

3) Element polarity : Element A,C:(+) B,D:(-) or A,C:(-) B,D:(+)

4) Source voltage : 0.3 ~ 1.4 V (Vd: 5V, Rs: 470kohm)

5) Signal output : Min. 5.5 Vp-p (Typ. 7.5 Vp-p)

(S1, S2)

Signal output is measured at chopper frequency of 1 Hz when connected to the amplifier of gain 72.5 dB (at 1 Hz) and submitted to the emission of Infrared energy of 13 microW/cm² from 420 K Black Body.

See Figure 3

6) Noise output : Max. 350 mVp-p (Typ. 170 mVp-p)

Noise output shall be measured for 20 seconds when connected to the amplifier of gain 72.5 dB (at 1 Hz) and shut out from Infrared energy.

See Figure 3

7) Balance output : Max. 15 %

[|S1-S2| / |S1+S2|] ≤ 0.15

S1 : Signal output on Element A + C S2 : Signal output on Element B + D

Balance output is measured at chopper frequency of 1 Hz when connected to the amplifier of gain 72.5 dB (at 1 Hz) and submitted to the emission of Infrared energy of 13 microW/cm² from 420 K Black Body.

See Figure 3

8) Frequency response : 0.3 Hz to 3.0 Hz / (+/-) 10 dB

MODEL NO. :	DRAWING NO.	REV :	PAGE	
SBG4L46-711				_
PART NO. :		Α	3/9	NIPPON CERAMIC CO., LTD.



Optical characteristics

1) Field of view : 155° from center of element on axis x,y

: 162 ° from center of element on 45 °

: See Figure 1-a

2) Filter substrate : Silicon

3) Cut on (5 %T ABS) : 5 (+/-) 1 micron

4) Transmission : ≥ 70 % average 8 to 13 micron

Environmental requirements

1) Operating temperature : -40 degC to +70 degC

2) Storage temperature : -40 degC to +80 degC

3) Relative humidity

The sensor shall operate without increase in noise output when exposed to $90 \sim 95 \%$ RH at 30 degC continuously.

4) Hermetic seal

The sensor shall be sealed to withstand a vacuum of 21.28 kPa.

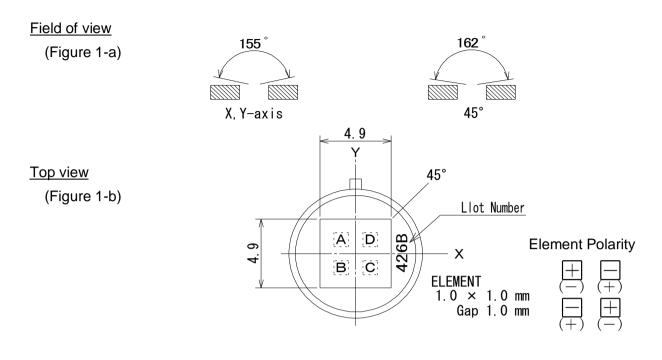
RoHS compliance

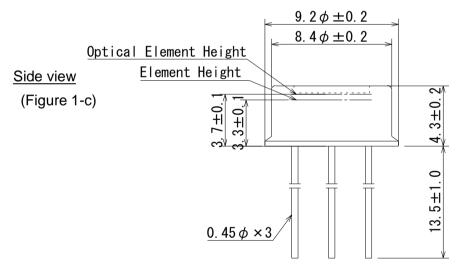
This product conforms to the RoHS Directive in force at the date of issuance of this Specification Sheet.

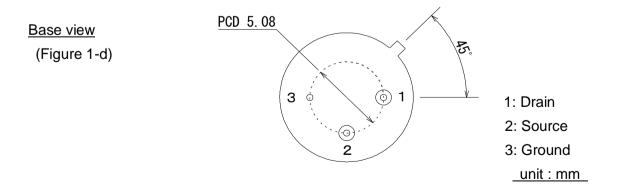
MODEL NO.:	DRAWING NO.	REV:	PAGE	
SBG4L46-711				_
PART NO. :	-	Α	4/9	NIPPON CERAMIC CO., LTD.



Configuration (Figure 1)



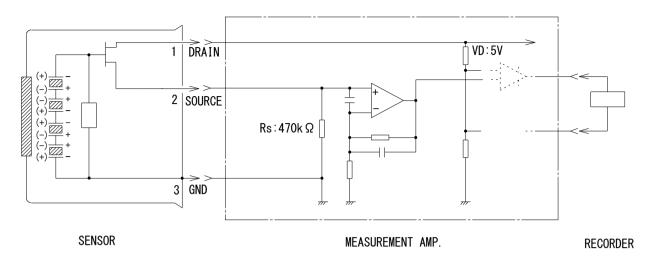




MODEL NO. :	DRAWING NO.	REV :	PAGE	
SBG4L46-711				_
PART NO. :		Α	5/9	NIPPON CERAMIC CO., LTD.



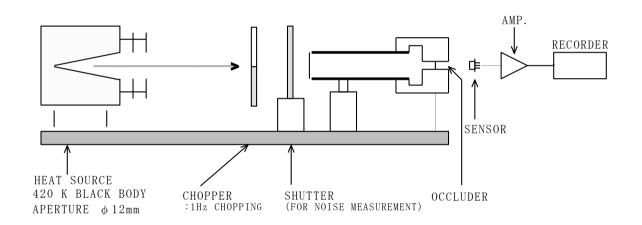
Circuit configuration (Figure 2)



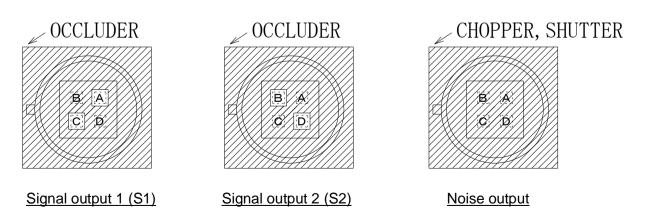
※ Measurement Amp.: Non-inverted type, gain 72.5 dB at 1 Hz , 0.4 to 2.7 Hz

✓-3 dB

Test set-up block diagram (Figure 3)



Occluder position



MODEL NO. :	DRAWING NO.	REV:	PAGE	
SBG4L46-711 PART NO. :		А	6/9	NIPPON CERAMIC CO., LTD.



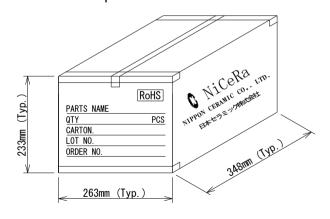
Packing Specification

The products are packaged in inner box, and the boxes are piled up as shown on the following sketch.

1. Product arrangement 200 pcs./Sheet 2. Packing 400 pcs./Box Bag Polyethylene resin foamed sheet Paper on inside (Cardboard) Antistatic mat Inner box(3rows × 5steps) <u>Pasteboard</u> Miceles English RoHS PARTS NAME QTY CARTON. LOT NO. ORDER NO. Polyethylene resin Inner box foamed sheet Antistatic mat <u>Pasteboard</u> 320mm (TYP.) _____

3. Packing in a box

The outer box is sealed with stick tape.



4. Standard Package Quantity : 6,000 pcs.

MODEL NO. :	DRAWING NO.	REV:	PAGE	
SBG4L46-711 PART NO. :		А	7/9	NIPPON CERAMIC CO., LTD.



X Notes

1.Design restrictions/precautions

If used for outdoor applications, be sure to apply suitable supplementary optical filter and drip-proof, anti-dew construction. This sensor is designed for indoor use.

in cases where secondary accidents due to operation failure or malfunctions can be anticipated, add a fail safe function to the design.

2.Usage restrictions/precautions

To prevent sensor malfunctions, operational failure or any deterioration of its characteristics, do not use this sensor in the following, or similar, conditions.

- a. In rapid environmental temperature changes.
- b. In strong shock or vibration.

3. Assembly restrictions/precautions

failure.

- c. In a place where there are obstructing materials (glass,fog,etc.) Through which Infrared rays cannot pass within detection area.
- d. In fluid, corrosive gases and sea breeze.
- e. Continual use in high humidity atmosphere.
- f. Exposed to direct sun light or headlights of automobiles.
- g. Exposed to direct wind from a heater or air conditioner.

Soldering
a. Use soldering irons when soldering.
b. Avoid keeping pins of this sensor hot for a long time as excessive heat may
cause deterioration of its quality.(e.g. within 5 sec. at 350 degC)
Washing
a. Be sure to wash out all flux after soldering as remainder may cause malfunctions.
b. Use a brush when washing. Washing with an ultrasonic cleaner may cause operational

MODEL NO.:	DRAWING NO.	REV :	PAGE	
SBG4L46-711				_
PART NO. :		Α	8/9	NIPPON CERAMIC CO., LTD.



4. Handling and storage restrictions / precautions

To prevent sensor malfunctions, operational failure, appearance damage or any deterioration of its characteristics, do not expose this sensor to the following or similar, handling and storage conditions.

- a. Vibration for a long time.
- b. Strong shock.
- c. Static electricity or strong electromagnetic waves.
- d. High temperature and humidity for a long time.
- e. Corrosive gases or sea breeze.
- f. Dirty and dusty environments that may contaminate the optical window.

5.Restrictions on product use

The product described in this document shall not be used or embedded to any downstream products of which manufacture, use and/or sales are prohibited under any applicable laws and regulations.

Sensor troubles resulting from misuse, inappropriate handling or storage are not the manufacturer's responsibility.

MODEL NO. :	DRAWING NO.	REV :	PAGE	
SBG4L46-711				
PART NO. :		Α	9/9	NIPPON CERAMIC CO., LTD.